wybone

Artemis Wheelie Bin Cover



Call: 01226 744010 Web: www.wybone.co.uk Email: sales@wybone.co.uk



The Wybone Artemis has been designed to offer a more hygienic street litter collection, with a chute to prevent against odours, and a foot pedal option to minimise contact.

Technical Information

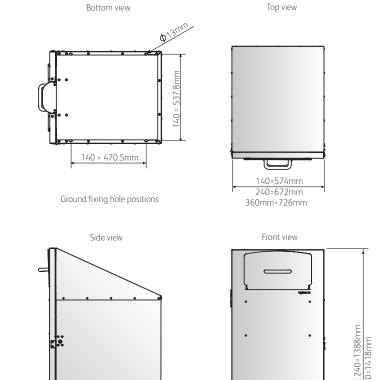
- Sloped lid to deter standing rain water or debris.
- No return chute to hide unsightly waste collections.
- Foot pedal option available to remove any contact with the unit
- Self locking slam lock door.

45mm

140=693mm

240=829mm 360mm=935mm

- Premium quality galvanised steel, powder coated in RAL 9005
 Black as standard.
- A selection of waste stream artwork is available.





l of our products come with a 1 year parts and labour guarantee as standard.



Our Galvanised steel products feature a 10 year anti-perforation warranty as standard. This guarantees the surface of our products from rusting through completely.

Construction

Hot dipped coated galvanised material to BSEN10346 grade DX51D+Z275 offering outstanding corrosion resistance and rust protection.

Hot dipped galvanised thick laser cut base plate with 4 holes for ground fixing.

Double hinged door using twin ball bearing hinge.

Surface Finish

Electrostatically primed and powder coated and oven cured.

Standard Features

Self locking door using stainless steel slam lock, fixed with high tensile anti-tamper torx bolts.

10 Year Anti Perforation Warranty.

1 Year Parts & Labour Guarantee.

Sizes to suit wheelie bin capacities of 140 litres, 240 litres or 360 litres.



Size Options

Litres

240 Litres



Colour Options

This product comes in black as standard, or you can choose any of the colours below:





Text Options

Vinyl Gold | V/LITT/GLD | £6.00 Vinyl Silver | V/LITT/SIL | £6.00

LITTER

JITTER & **DOG WASTE**

(For full range see seperate options sheet or contact us)

Vinyl Gold | V/LDW/GLD | £6.00 Vinyl Silver | V/LDW/SIL | £6.00

RECYCLING

Vinyl Gold | V/REC/GLD | £6.00 Vinyl Silver | V/REC/SIL | £6.00

PLASTIC

Vinyl Gold | V/PLA/GLD | £6.00 Vinyl Silver I V/PLA/SIL I £6.00

GLASS

Vinyl Gold | V/G/GLD | £6.00 Vinyl Silver | V/G/SIL | £6.00

PLASTIC

Vinyl Gold I V/PB/GLD I £6.00 Vinyl Silver | V/PB/SIL | £6.00



Artwork Options



Tidyman Logo

Vinyl Gold | V/TM/GLD | £3.00 Vinyl Silver | V/TM/SIL | £3.00

(For full range see seperate options sheet or contact us)



Circular Litter & Dog Waste No Text Sticker

Gold | VLDW/NT/C/GLD | £5.99 Silver | VLDW/NT/C/SIL | £5.99



Circular Litter & Dog Waste Sticker

Gold | VLDW/C/GLD | £5.99 Silver | VLDW/C/SIL | £5.99

How to Order your Artemis Wheelie Bin Cover



A3 General Waste Artwork

A3 Vinyl Sticker | VR/GW | £25.00 A3 Perspex Plates | PPR/GW | £40.00



A3 Food Waste Artwork

A3 Vinyl Sticker | VR/FW | £25.00 A3 Perspex Plates | PPR/FW | £40.00



A3 Mixed Recycling Artwork

A3 Vinyl Sticker I VR/MR2 | 25.00 A3 Perspex Plates I PPR/MR2 | £40.00



A3 Mixed Glass Artwork

A3 Vinyl Sticker | VR/MG | £25.00 A3 Perspex Plates | PPR/MG | £40.00



A3 Cans & Plastic Bottles Artwork

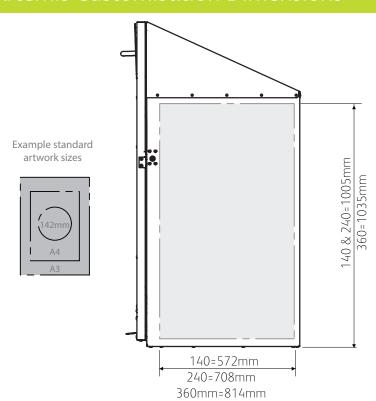
A3 Vinyl Sticker | VR/CPB | £25.00 A3 Perspex Plates | PPR/CPB | £40.00

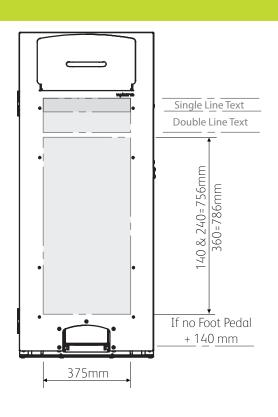


Contact us directly for a quotation.

Call: 01226 744010 Email: hello@wybone.co.uk

Artemis Customisation Dimensions





How to Order your Artemis Wheelie Bin Cover




Optional Extra



Foot Pedal /FP I £49.99

Foot pedal to allow chute to be operated hands free



Vinyl Banding Gold | Band/GLD | £12.00 per band Silver | Band/SIL | £12.00 per band

Vinyl banding around the circumference of the

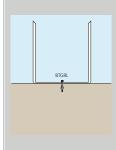


Clip Frame A4 PF/CA4 | £16.99 each A3 PF/CA3 | £21.99 each

Advertising clip fram to the front of the bin with a polycarbonate pocket to protect artwork.

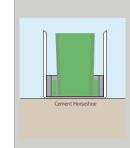


Fixing Options



RAWL Bolts BTGRL25 | £17.99

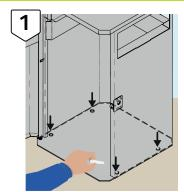
Set of 4 bolts for ground fixing with a pre-drilled base. The ground is drilled in the same arrangement as the fixing holes in the base of the bin. Bolts are placed in position and tightened to secure in the ground.



Internal Concrete Base SLAB/F LPOA

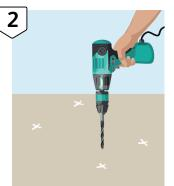
A cement horseshoe around the inside of the bin. This provides a concealed way to weigh the unit down and prevent it from being moved easily.

How to fit your Artemis Wheelie Bin Cover



Position the bin with the door facing in the correct direction on flat ground without obstruction.

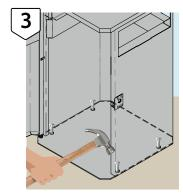
Use chalk to mark through the fixing holes onto the ground below.



Remove the bin and mark the ground with a cross where the four hole positions are.

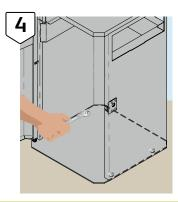
Drill 12mm holes in the 4 marked positions to a depth of 100mm or long enough to accommodate the bolt length.

Remove any debris from the holes.



Position the bin over the 4 holes.

Fit bolts with washers into the holes and use a hammer / mallet to drive the bolts home.



Use a spanner or socket to tighten the bolts. Tightening the bolts will fan out the bolt sheath in the hole holding the bolt secure.

Replace the liner and shut the door.

wybone

Call: 01226 744010 Email: sales@wybone.co.uk Buy online: www.wybone.co.uk



